

Effect of water deficiency on relationships between metabolism, physiology, biomass, and yield of upland cotton (*Gossypium hirsutum* L.)

Tohir A BOZOROV^{1,2*}, Rustam M USMANOV¹, YANG Honglan², Shukhrat A HAMDULLAEV¹, Sardorbek MUSAYEV³, Jaloliddin SHAVKIEV¹, Saidgani NABIEV¹, ZHANG Daoyuan², Alisher A ABDULLAEV^{1,2}

¹ Institute of Genetics and Plants Experimental Biology, Uzbek Academy of Sciences, Yukori-Yuz 111226, Uzbekistan;

² Key Lab of Biogeography and Bioresource in Arid Land, Xinjiang Institute of Ecology and Geography, Chinese Academy of Sciences, Urumqi 830011, China;

³ Department of Civil and Environmental Engineering, University of Connecticut, Storrs CT 06269, USA

Abstract: Drought is a common abiotic stress that considerably limits crop production. The objective of this study is to explore the influence of water deficiency on the yield, physiologic and metabolomic attributes in upland cotton cultivars (*Gossypium hirsutum* L.). Cotton cultivars, 'Ishonch' and 'Tashkent-6' were selected to study the relationships among their physiologic, metabolomic and yield attributes during water deficiency. Deficit irrigation was designed by modifying the traditional watering protocol to reduce water use. Results indicate that cotton cultivars respond differently to water deficit stress. Water deficit significantly influenced plant height, the number of internodes, and sympodial branches in both cultivars. However, yield components such as the number of bolls, boll seed, lint mass, and individual plant yield were significantly reduced only in 'Tashkent-6'. The leaf area decreased and the specific leaf weight increased in 'Ishonch' under deficit irrigation conditions. However, 'Tashkent-6' demonstrated significant water loss compared to 'Ishonch', and both cultivars showed reduced transpiration rates. Untargeted metabolite profiles of leaves showed clear separation in 'Ishonch', but not in 'Tashkent-6' under deficit irrigation compared to full irrigation. The individual metabolites such as proline and galactinol showed strong association with yield under water deficit stress. Moreover, this study indicates that leaf area and transpiration intensity influence yield during water deficiency. In summary, the correlation among morpho-physiologic, metabolic, and yield components significantly varied between the two cultivars under water deficiency. The flowering stage was sensitive to water stress for both cultivars. The direct relationship between physiology, metabolism, and yield may be a useful selection criterion for determining candidate parents for cotton drought tolerance breeding.

Keywords: irrigation; cotton; drought tolerance; metabolite profiling; yield

Citation: Tohir A BOZOROV, Rustam M USMANOV, YANG Honglan, Shukhrat A HAMDULLAEV, Sardorbek MUSAYEV, Jaloliddin SHAVKIEV, Saidgani NABIEV, ZHANG Daoyuan, Alisher A ABDULLAEV. 2018. Effect of water deficiency on relationships between metabolism, physiology, biomass, and yield of upland cotton (*Gossypium hirsutum* L.). Journal of Arid Land, 10(3): 441–456. <https://doi.org/10.1007/s40333-018-0009-y>

*Corresponding author: Tohir A BOZOROV (E-mail: tohirbozorov@yahoo.com)

Received 2017-07-20; revised 2017-12-18; accepted 2018-03-16

© Xinjiang Institute of Ecology and Geography, Chinese Academy of Sciences, Science Press and Springer-Verlag GmbH Germany, part of Springer Nature 2018

1 Introduction

As sessile organisms, plants are continuously exposed to diverse environmental stresses. Of these stresses, drought is the most significant because it limits flora diversification and agricultural productivity. Drought currently reduces crop yield more than 50% worldwide (Boyer, 1982; Bohnert et al., 1995; Baboev et al., 2017). Drought-areas are expanding (Dai, 2011) and envisioned to be the worst in the Central and Southwest Asia by 2050 (Agrawala et al., 2001). Cotton is considered as 'white gold' and significantly contributes to the economy in cotton producing countries. Cotton cultivars differed among each other by their economic valuable traits that are main features of both fiber productivity and cooking oil. Additionally, cotton seeds have high protein content and are an excellent feed source for livestock.

Water deficiency stress significantly affects the fiber productivity, quality, and yield traits. Uzbekistan is reported to have 4.31×10^6 hm² of irrigated lands which is about 10% of the total lands of the country (Kulmatov, 2014). Water resources management needs to integrate more feasible and optimal irrigation methods to control deficit irrigation (AbdelGadir et al., 2012; Sampathkumar et al., 2013; Snowden et al., 2013). The deficit irrigation approach is used to increase crop water use efficiency by reducing water or the number of irrigation frequencies (Kirda, 2002). Considering that, there is a need to drought tolerant cotton varieties to produce more seeds and fiber yield per plant without reduction of fiber quality at reduced irrigation frequencies as well drought stress conditions.

Insufficient soil moisture can affect developing organs especially during blooming, flowering, and fruiting stages that negatively affect plant morphological traits and yield components (McMichael and Hesketh, 1982; Pettigrew, 2004; Soomro et al., 2011). Water deficiency can reduce cell and leaf expansion, stem elongation, and leaf area index (Gerik et al., 1996). Plant leaf area and reduction of initiation of new leaves are not only attenuated (Pettigrew, 2004), but leaf water potential, stomata closure and conductance are also reduced (Bohnert et al., 1995; Bray, 1997). Seed germination and seedling establishment are the most critical stages in a water-limited environment (Saini and Lalonde, 1997) as well as cotton boll development during flowering period (Orgaz et al., 1992).

Drought stress induces the expression of stress-related transcription factors and genes, such as reactive oxygen species (ROS), scavenging, abscisic acid (ABA) or mitogen-activated protein kinase signaling genes that activate various drought-related pathways to induce tolerance in the plant (Ullah et al., 2017). Various genetic, physiologic and biochemical markers have been used in breeding programs for drought tolerance of cotton (Pace et al., 1999; Basal et al., 2009). There are several studies on genome, epigenome and transcriptome level to identify drought tolerance associated quantitative trait loci (QTLs), genes and transcripts in cotton (Chen et al., 2013; Lu et al., 2017; Ullah et al., 2017).

Morphologic and physiologic changes during insufficient water supply lead to genome reorganizations and large-scale alterations in transcriptome by suppressing or enhancing genes that result in metabolome alterations (Obata and Fernie, 2012; Witt et al., 2012; Pucholt et al., 2015). Metabolite markers have been extensively used in screening plants for tolerance and responses to various environmental stresses (Witt et al., 2012; Meyer et al., 2014). Metabolites as a final product in gene-to-metabolite concept represent alteration in phenotype than genes that might be used as predictive markers (Saxena and Cramer, 2013). Witt et al. (2012) demonstrated several metabolites that displayed specific responses during drought stress, levels of which were correlated well with certain physiological traits.

Physiologic indices like leaf photosynthesis, stomatal conductance, and transpiration rate showed their potential as indicators for drought tolerance in cotton (Laffray and Louguet, 1990; Leidi et al., 1993; Nepomuceno et al., 1998; Ullah et al., 2008). Analyses of *Gossypium barbadense* (Siv'on) and *Gossypium hirsutum* (F-177) also showed higher mineral and metabolite content along with greater water use efficiency in F-177 (Levi et al., 2011). Changes in polyamine concentrations are common plant response to variety abiotic stresses. Recent studies in polyamines (putrescine, spermidine, and spermine) indicated different concentrations in

drought-tolerant and drought-sensitive *G. hirsutum* varieties (Loka et al., 2015). Comparative proteome analysis of drought-responsive proteins during the seedling stage in two cotton (*G. hirsutum*) cultivars, drought-tolerant KK1543 and drought-sensitive Xinluzao26 have performed proteomic changes to response for drought in roots of cotton plants. These divergently expressed proteins may be related to biochemical pathways that are responsible for drought tolerance (Zhang et al., 2016).

However, it is still required to study in-depth to find the most precise indices to evaluate plant drought tolerance. It is important to elucidate and induce drought-tolerant traits via metabolome analysis and identify their traits or parameters as potential indices for crop improvement.

This paper investigated the relationship between metabolites and morphophysiological parameters with yield components of cotton cultivars 'Ishonch' and 'Tashkent-6' under water deficit condition. Results indicate that 'Ishonch' has shown more drought tolerant genotype while 'Tashkent-6' is drought sensitive. Conclusion of this study is the characterization of cotton cultivars by using morphological, physiological and metabolomic approaches can provide valuable information for selection criteria in plant breeding programs.

2 Materials and methods

2.1 Experimental site, irrigation condition, and plant material

The experiment was conducted in Zangi-Ata, a district in the Tashkent region of Uzbekistan. The Tashkent region has a continental climate, according to the Koppen climate classification system (Peel et al., 2007). Hence, the region experiences cold winters and long, hot, and dry summers. The Zangi-Ata experimental station is located at 41.178°N and 69.129°E, with an elevation of 398 m a.s.l. The annual photoperiod (light/dark) is 16/8 h. Temperatures increase in April during cotton sowing season and decrease in late September before the harvesting period. Sunny days are between 175–185 d. Rainfall varies from 6 to 70 mm in the dry season for a period of 5–6 months (Fig. 1). The crops require intensive irrigation throughout this vegetation period.

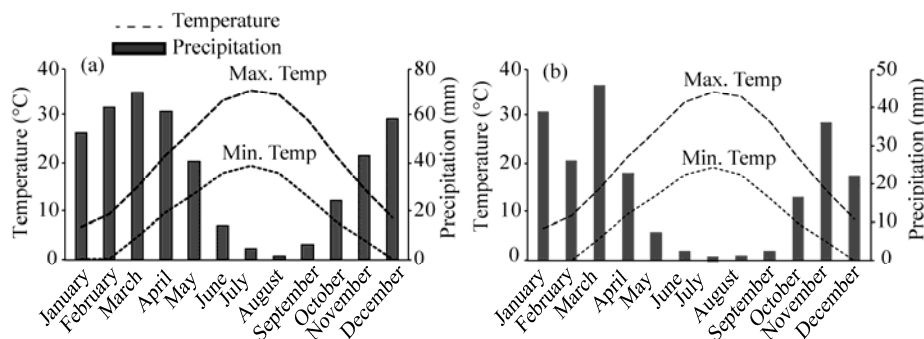


Fig. 1 Monthly average temperature and precipitation in Tashkent region, Uzbekistan. The data include 1981–2010 (a) and 2014 (b). Source: Centre for Hydro-meteorological Services, Tashkent. Max. Temp, maximum temperature; Min. Temp, minimum temperature.

An optimal cotton irrigation protocol is widely-used for agriculture in Uzbekistan. Cotton is irrigated according to the 1-2-1 (pre-flowering–flowering–boll opening) sequence with 900 m³/hm² of water applied before flowering, two applications of 1200 m³/hm² each during flowering, and 900 m³/hm² prior to boll opening phases. Soil moisture also contributes water during seed germination. A modified irrigation protocol was also developed for deficient irrigation conditions. It has a 1-1-0 sequence which limits water availability during flowering and boll development stages and reduces the total irrigation requirement to 2100 m³/hm² of water. This study evaluates the response of selected cotton (*G. hirsutum*) cultivars, 'Ishonch' and 'Tashkent-6', to water deficiency under field conditions. Both genotypes have an average fiber production (3.5–3.8 tons/hm²) but different tolerances to drought. Cotton cultivars were planted 20 cm apart in 90 cm wide by 50 m long furrows on 2 April, 2014. Full and deficit irrigation

conditions were separated by a specified distance. Insecticides Bi-58 (BASF, Germany) and Hexachloran were applied to aphids and cotton bollworm, respectively. Seasonal application of fertilizer per annum consisted of 250 kg/hm² nitrogen, 180 kg/hm² phosphorus and 115 kg/hm² potassium. Fertilizers were applied during tillage or before irrigation. Morphological, physiological, and economic traits of selected cultivars were studied under water deficit conditions. Parameters such as plant height, leaf area (LA), weight of dried leaf (WDL), chlorophyll fluorescence (CF), relative water content (RWC), excised-leaf water loss (EWL), specific leaf weight (SLW), transpiration rate (TR) and metabolite profile were used to monitor stress conditions as compared to full irrigated conditions.

2.2 Measurement of morphological traits

Plants with the same average height were randomly selected from each individual plot in fifteen different locations for morphological measurements. Plant height was determined by using a standard meter stick to measure from the ground to the top of the plant. Numbers of internodes, sympodial and monopodial branches were manually counted. The mass of boll containing seeds and lint was weighed before and after manually separating seeds. Then, lint percentage (lint %) and lint index were calculated. Cultivar bolls were considered mature in the plant if more than 50% of bolls were open at the time of harvesting. Bolls from the first sympodial branch in the first node were selected to analyze boll mass, seed and fiber traits. Fifteen biological replicates of each genotype were used for all measurements.

2.3 Measurement of physiological parameters

Relative water content (RWC) was measured following the method proposed by Smart and Bingham (1974). Fully expanded stem leaves were randomly plucked and immediately placed into a container at 10°C–15°C. After 30 min, the RWC was measured. Leaves were weighed before and after placing fresh leaves. Leaves were dried for 24 h at 70°C and reweighed to calculate the new RWC. Water loss was determined using the Amid et al. (2013) method. Transpiration rate was determined by Maniou et al. (2014). Leaf surface density was calculated as described in Garnier et al. (2011) and chlorophyll content was measured using a SPAD502 plus (Minolta Corp., Osaka, Japan).

2.4 Non-targeted leaf metabolite profiling

For metabolite profiles, the 40% methanol extraction procedure was employed as described by (Keinänen et al., 2001). Approximately 100 mg of homogenized fine powder leaf tissue was placed in a 2-mL Eppendorf tube with 1 mL of extraction buffer (40% MeOH (v/v, methanol/water)) and 50 mM acetate buffer (40 mM acetic acid and 44 mM ammonium acetate, pH 4.8) and centrifuged at 160,000 g for 10 min at 4°C. The supernatant was transferred into a new tube. Totally 15 µL of the extract was transferred into a glass vial with inserts and 2 µL of 40% methanol leaf extracts were separated using HPLC (Agilent Technologies-1260, USA). An Eclipse XDB-C18 narrow-bore analytical column (3.5 µm, 2.1 mm×150 mm, Agilent Technologies, USA) was used with an applied separation gradient having the following parameters: 0 to 0.5 min, 80% A (de-ionized water, 0.1% (v/v) acetonitrile and 0.05% formic acid), 18% B (acetonitrile and 0.05% formic acid) with 2% C (isopropanol and 0.05% formic acid); 0.5 to 15 min to reach 72% B+8% C. The flow rate was 250 mL/h. Eluted compounds were detected by a 6420 Triple Quad LC/MS (Agilent Technologies, USA) mass spectrometer equipped with an electrospray ionization source in negative ionization mode. Typical instrument settings were as follows: capillary voltage (4000 V), dry gas temperature (3000 C) and dry gas flow (3 L/min). Ions were detected from 15 to 2200 m/z at a repetition rate of 1 Hz. Raw data files from the 6420 Triple Quad LC/MS were converted to mzData file format and processed using the R-package, XCMS script, and CAMERA (<http://bioconductor.org/packages>). Peak detection was performed using the centWave method with parameter settings: ppm=20, snthresh=10, peak width=5 to 20 s. The metaboanalyst online software (<http://www.metaboanalyst.ca>) was used to analyze the XCMS output data file and to perform multivariate statistical analyses after normalization using Pareto scaling. The mass spectra of compounds were identified using the

commercial mass spectral database, MASSBANK (<http://www.massbank.jp>), and the public domain mass spectra library from the Max-Planck-Institute for Plant Physiology, Golm, Germany (<http://gmd.mpimp-golm.mpg.de>).

2.5 Statistical analysis

Data analysis was performed using StatView (SAS Institute Inc., Cary, NC, USA) with one-way ANOVA followed by a Fisher PLSD post hoc test ($P < 0.05$).

3 Results

3.1 Water deficiency altered morphological traits and yield components

Morphological traits were differently affected among the two cotton cultivars under deficit irrigated conditions. Among the morphological traits, the plant height was significantly reduced in both cultivars under deficit irrigated condition (Fig. 2a1, $P < 0.05$ – 0.01), but the higher reduction was observed in 'Tashkent-6'. Likewise, the water stress significantly reduced the numbers of internodes in both cultivars which correlated to a reduced number of sympodial branches (Fig. 2a2, $P < 0.05$ – 0.001). To the contrary, the number of monopodial branches, either under full or deficit irrigated conditions, showed no difference (Fig. 2a4).

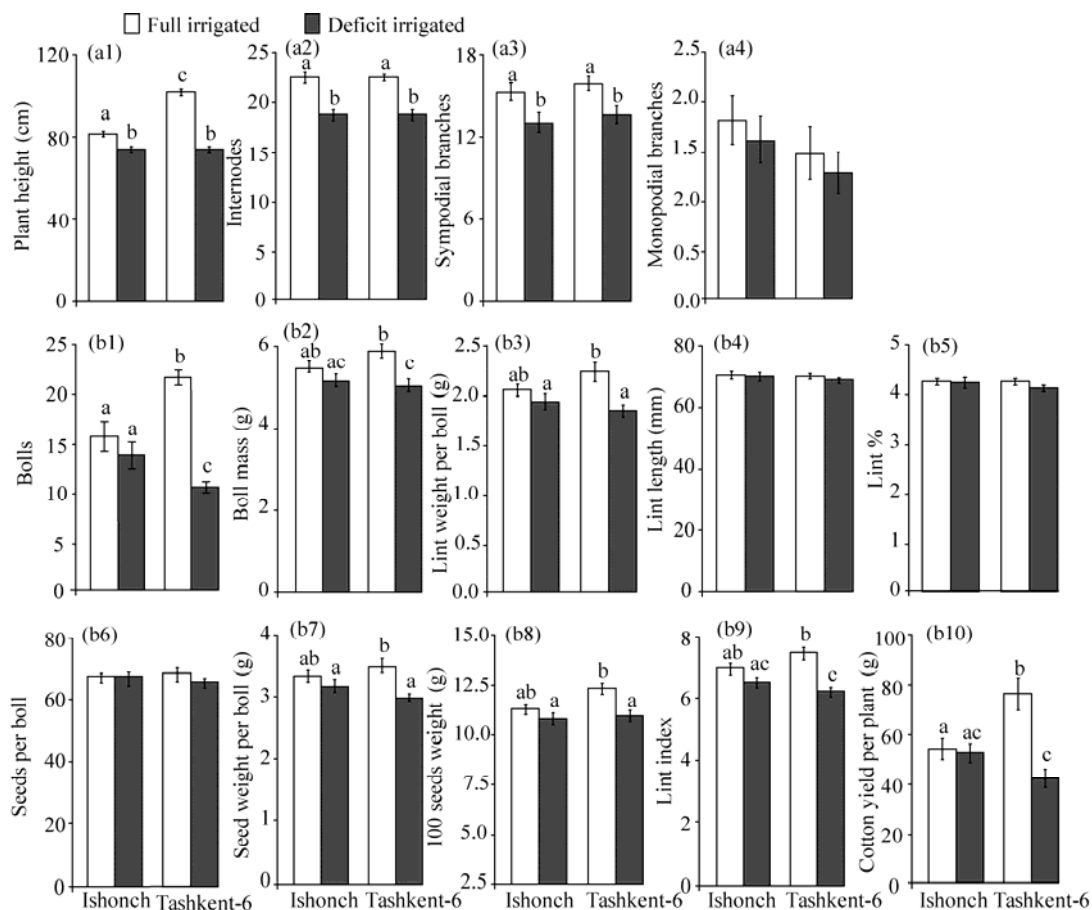


Fig. 2 Water deficit affected morphological traits of the two cotton varieties (cultivars, 'Ishonch' and 'Tashkent-6'). Plant height, the number of internodes, the number of sympodial branches, and the number of monopodial branches were significantly altered in cotton varieties grown under deficit irrigated conditions (a). The water stress influence on the economic traits of the 'Tashkent-6' cultivar (b). The bars indicate standard errors for fifteen replicates, while the lowercase letters indicate significant differences determined by one-way ANOVA, followed by a Fisher PLSD post hoc test ($P < 0.05$).

For the water deficit stress, it can be seen that the common economic traits of both cotton cultivars were differently affected as well (Fig. 2b). For 'Tashkent-6' under water deficit conditions, the cotton yield ($P<0.001$; Fig. 2b10) was significantly affected through a reduction that was correlated with a lessened number of bolls, up to 42.8% ($P<0.001$; Fig. 2b1). Accordingly, the boll mass (lint and seed) was also significantly reduced in 'Tashkent-6', but not at all affected in 'Ishonch' under deficit irrigated conditions ($P<0.05$; Fig. 2b2). Fiber and seed traits were also highly influenced by the water deficit stress. Additionally, there was no difference observed for the seed number per boll or fiber length in both cultivars, but there was significant reduction observed in the seed mass per boll and one hundred seed mass in 'Tashkent-6' ($P<0.05$ – 0.01 ; Figs. 2b6–2b8).

3.2 Effects of water deficit stress on morphophysiological parameters

Certain physiological parameters were determined to understand crop tolerance to water stress. It was found that while both cultivars maintained a leaf water balance, the parameters differed with content. For one, it was observed that LA significantly decreased in 'Ishonch' ($P<0.001$; Fig. 3a), but showed no change for 'Tashkent-6' under deficit irrigated conditions. On the contrary, EWL showed a substantial reduction in 'Tashkent-6' ($P<0.05$; Fig. 3b), whereas SLW significantly increased in 'Ishonch' compared to 'Tashkent-6' during water deficiency stress ($P<0.05$; Fig. 3c). Likewise, LDW significantly decreased in 'Ishonch' ($P<0.01$; Fig. 3d), while no changes were observed for 'Tashkent-6'. Additionally, the transpiration rate was significantly lowered in both cultivars 'Ishonch' and 'Tashkent-6' by 42.5% and 64.4%, respectively ($P<0.01$; Fig. 3e). Lastly, the chlorophyll content was increased in 'Ishonch', but not in 'Tashkent-6' ($P<0.05$; Fig. 3f), while RWC was uniform for both cultivars during deficit water stress ($P<0.18$ – 0.82).

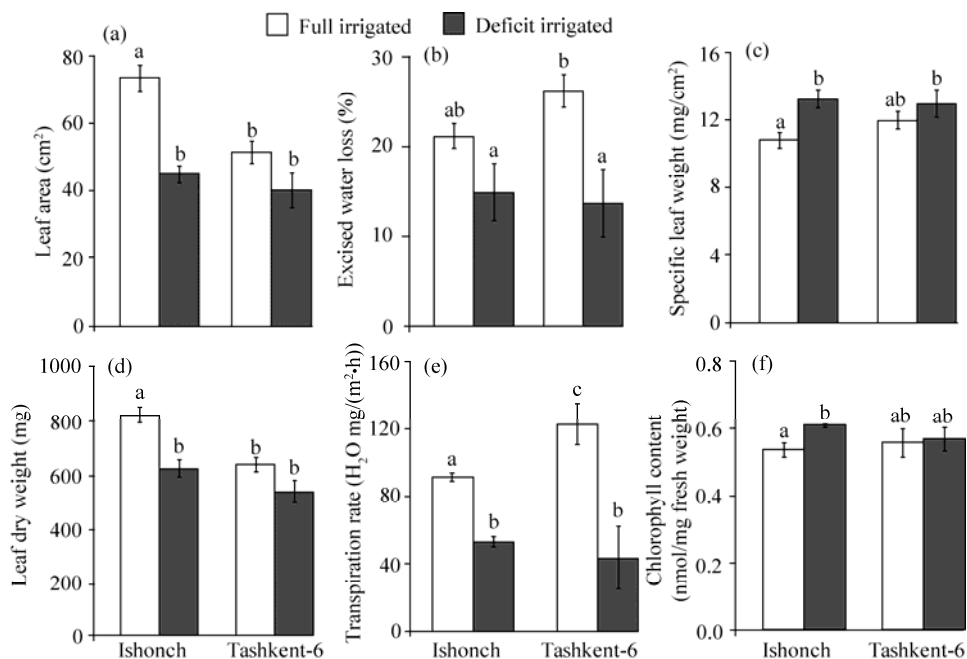


Fig. 3 Effect of water deficiency on physiological parameters in cotton cultivars under deficit and irrigated conditions. The bars indicate standard errors for five replicates and different lowercase letters show significant differences determined by one-way ANOVA, followed by a Fisher PLSD post hoc test ($P<0.05$).

3.3 Water deficit stress altered metabolite profiles

The whole metabolite profiles in both cultivars under full and deficit irrigated conditions were further analyzed to study plant response to water stress. Totally, 341 metabolite ions features were identified during the initial raw data processing step. Principal component analysis (PCA) demonstrated metabolites profiles under full and deficit irrigated conditions that were separated in

the 'Ishonch' cultivar, but not in the 'Tashkent-6' cultivar (Fig. 4a). The PC1 component shows variance between different irrigated conditions, while the PC2 component describes variance within the groups. The PCA plot clearly demonstrates that metabolite profiles differed in 'Ishonch' grown under full and deficit irrigated conditions compared to 'Tashkent-6'. Moreover, clustering analysis of leaf metabolites under full and deficit irrigated conditions were grouped separately in 'Ishonch', whereas 'Tashkent-6' exhibited mixed clustering of metabolites for full and deficit irrigated conditions (Fig. 4b). A heat map of selected metabolite levels in the cotton cultivars under different conditions indicated various accumulation levels of metabolites in 'Ishonch' and in 'Tashkent-6' (Fig. 4c). Moreover, the Venn diagram in Figure 4d depicts the different patterns of the logarithmic changes of metabolites for full versus deficit irrigated conditions in the cotton cultivars. In the result, 14 and 6 metabolites were up- and down-regulated in 'Ishonch', whereas only 5 and 4 metabolites up- and down-regulated in 'Tashkent-6'. And 4 and 2 metabolites were up- and down-regulated in both cultivars. Finally, a metabolite annotation illustrates the involvement of the various metabolic pathways (Fig. 4e), while another contrasts quantitatively the cultivars (Fig. 4f).

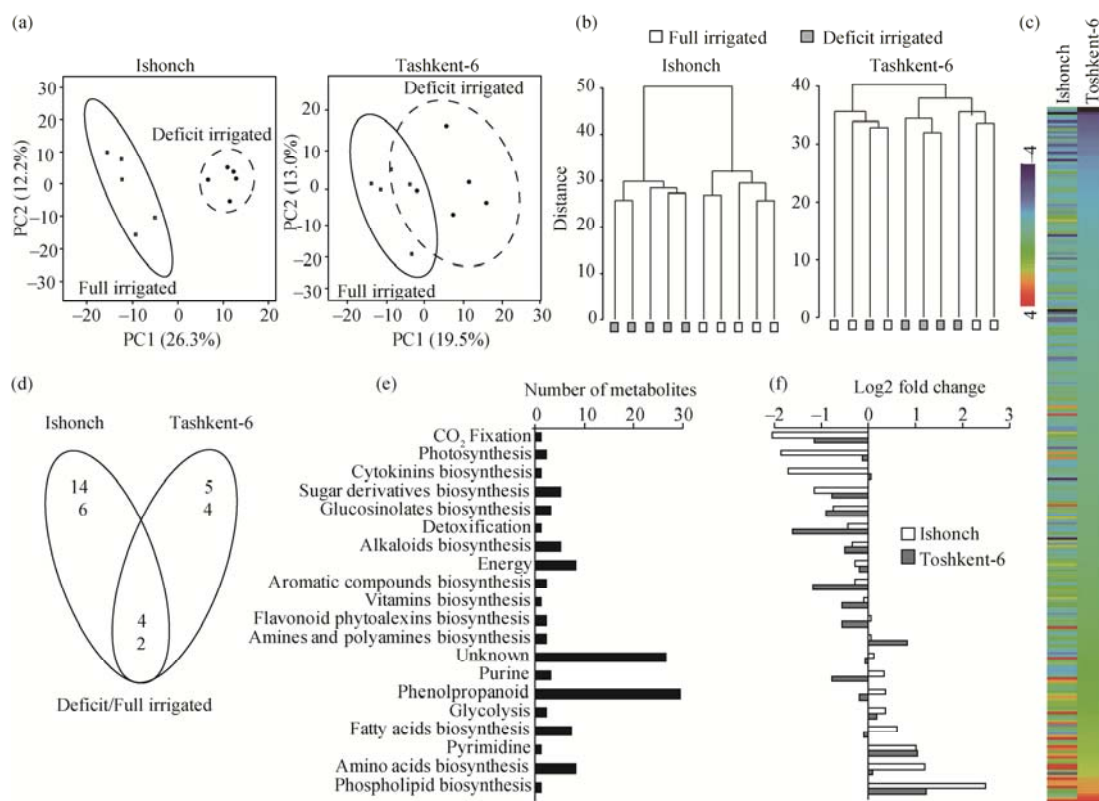


Fig. 4 Metabolite profiling depicting different metabolic responses of cotton genotypes to water deficiency. Principal component analysis after Pareto scaling reveals a clear differentiation of leaf metabolite profiles for 'Ishonch' under full and deficit irrigated conditions but not for 'Tashkent-6' (a). Cluster analysis reveals differentiation in full and deficit irrigated conditions of the two cotton cultivars (b). Heat map analysis shows the comparison of the logarithmic (\log_2) fold changes in metabolite abundance in the water stress compared to full irrigated conditions in the cotton cultivars. \log_2 -transformed values of 'Tashkent-6' were sorted from lowest to the highest value. Metabolite abundance ratios with two-fold change ≥ 2 for up-regulated probes and ≤ -2 down-regulated (Student t test, $P < 0.05$) (c). A Venn diagram represents the number of \log_2 -fold changed metabolite ions in the two cotton genotypes under deficit conditions (d). The sum of predicted compounds belonging to metabolic classes (e) and their logarithmic fold change regulation in the two cotton cultivars during water deficit stress compared to full irrigated conditions (f).

Figure 5 depicts the drought response from selected metabolites. Observation of the results shows proline and galactinol significantly increased in 'Ishonch' under deficit irrigated conditions,

while the levels of putrescine, tyrosine, benzoate, cyanidin significantly increased in both cultivars, but differed in accumulation. Additionally, the levels of inositol and glucosinolate were reduced only in 'Ishonch' cultivar under water deficit conditions (Fig. 5).

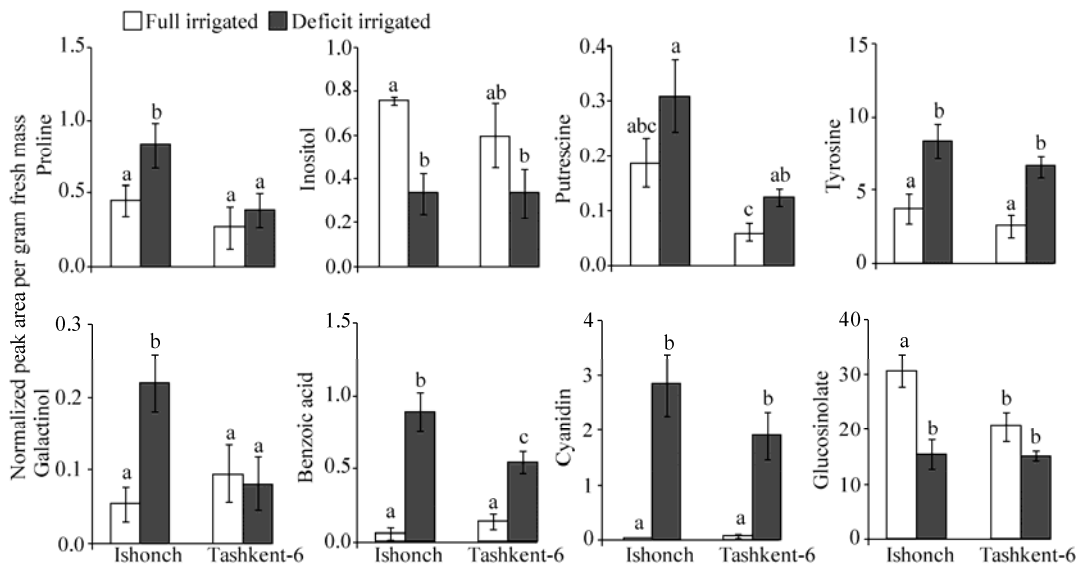


Fig. 5 Mass spectrometry data of measured metabolite levels in the cotton cultivars grown under full and deficit irrigation conditions. The graph charts show relative levels of selected metabolites in full and deficit irrigated conditions. Different lowercase letters indicate significant differences as determined by one-way ANOVA, followed by a Fisher PLSD post hoc test ($P<0.05$).

3.4 Relationships among physiology, metabolite and yield under deficit irrigated condition

Relationships among yield components and physiologic and metabolic parameters were examined by Pearson's correlation (Tables 1 and 2). The findings in Table 1 show that yield and the morphological traits differed under water stress conditions. The plant yield was highly dependent on the number of bolls that had a strong positive correlation under both irrigated conditions (Table 1). However, the plant yield was not significantly correlated with the number of bolls under either full or deficit irrigated conditions. Similar results were observed between yield and the opened bolls.

Table 1 Correlation coefficients between common economic traits and yield of the cotton cultivars under full and deficit irrigated conditions

Index	Full	Deficit	Full/deficit	Deficit/full
Seed weight per 100	0.912*	0.689*	0.895*	0.570*
Seed mass	0.872*	0.697*	0.724*	0.491*
Boll mass	0.928*	0.802*	0.684*	0.487*
Lint %	0.694*	0.868*	0.701*	0.867*
Lint mass per boll	0.889*	0.815*	0.727*	0.177
Total bolls	0.859*	0.944*	0.451	-0.048
Opened bolls	0.935*	0.972*	0.284	0.078
Internodes	0.816*	0.173	0.895*	0.383
Sympodial branches	0.767*	-0.189	0.810*	0.014

Note: * indicates significance at $P<0.05$ level.

The relationship between number of bolls and the number of sympodial branches was positively correlated under full irrigated conditions but not under deficit irrigated conditions (Table 2). A similar relationship was also observed for number of internodes. Seeds, lint traits,

and boll mass were positively correlated with yield under both conditions. Water stress highly decreased the number of bolls that had an impact on plant yield, but had less influence on the correlation between yield and boll traits. Relationships amongst economic traits were strongly positive under full irrigation conditions but little or no correlation was seen for internodes and sympodia with other traits under deficit irrigated conditions (Tables 1 and 2).

Table 2 Correlation coefficients between common economic traits and yield of cotton cultivars under full (lower diagonal) and deficit (upper diagonal) irrigated conditions

	Y	SW	SN	SM	BM	L%	LMB	FL	FI	TB	OB	I	S	PH
Yield (Y)		0.69*	0.81	0.69*	0.80*	0.87*	0.82*	0.92*	0.85*	0.94*	0.97*	0.17	-0.19	0.85*
Seed weight (SW)	0.91*		0.90*	0.87*	0.90*	0.92*	0.92*	0.79*	0.89*	0.77*	0.65	0.73*	0.53	0.88*
Seed number (SN)	0.91*	0.88*		0.94*	0.96*	0.95*	0.97*	0.89*	0.91*	0.88*	0.80*	0.51*	0.30	0.90*
Seed mass (SM)	0.87*	0.90*	0.86*		0.93*	0.86*	0.93*	0.81*	0.79*	0.80*	0.69*	0.51	0.36	0.81*
Boll mass (BM)	0.92*	0.92*	0.87*	0.88*		0.93*	0.98*	0.84*	0.86*	0.89*	0.81*	0.44	0.25	0.86*
Lint % (L%)	0.69*	0.86*	0.63*	0.81*	0.77*		0.96*	0.93*	0.97*	0.92*	0.85*	0.51	0.26	0.96*
Lint mass per boll (LMB)	0.88*	0.78*	0.91*	0.73*	0.80*	0.49		0.86*	0.89*	0.89*	0.80*	0.50	0.28	0.90*
Fiber length (FL)	0.58	0.73*	0.53	0.78*	0.69*	0.94*	0.36		0.92*	0.94*	0.92*	0.34	0.08	0.88*
Fiber index (FI)	0.91*	0.84*	0.89*	0.77*	0.89*	0.54	0.85*	0.41		0.89*	0.82*	0.57	0.28	0.93*
Total bolls (TB)	0.85*	0.72*	0.92*	0.74*	0.79*	0.40	0.86*	0.31	0.88*		0.95*	0.25	-0.06	0.87*
Open bolls (OB)	0.93*	0.80*	0.89*	0.81*	0.84*	0.48	0.87*	0.35	0.94*	0.93*		0.06	-0.23	0.82*
Internodes (I)	0.81*	0.82*	0.83	0.89*	0.82*	0.73*	0.68*	0.71*	0.72*	0.75*	0.75*		0.85*	0.52
Sympodiya (S)	0.76*	0.71*	0.91*	0.80*	0.75*	0.43	0.77*	0.42	0.80*	0.91*	0.81*	0.77*		0.26
Plant height (PH)	0.52	0.28	0.61	0.34	0.37	-0.18	0.64	-0.24	0.60	0.80*	0.72*	0.38	0.71	

Note: Each genotype was analyzed as a data point ($n=10$). * indicates significant correlation at $P<0.05$ level.

This study analyzed the correlation between yield and physiological and metabolites parameters (Table 3). The relationship between proline and yield in 'Ishonch' under deficit irrigated condition revealed positive and moderate correlation, but no correlation was observed for 'Tashkent-6' ($P<0.05$ and $P<0.16$, respectively). Correlation between putrescine and yield was negative for both 'Ishonch' and 'Tashkent-6' ($P<0.08$ and $P<0.14$, respectively) under full irrigation. However, no correlation was observed for 'Ishonch' under deficit irrigated condition. Galactinol was negatively correlated with yield in 'Ishonch' under full irrigated condition ($P<0.07$). However, the relationship between these traits was strongly and positively correlated under deficit irrigated condition ($P<0.01$). No correlation between galactinol and yield was observed in 'Tashkent-6' under water deficiency. The anthocyanin content is expressed as cyanidin-3-glucosides belonging to phenylpropanoid compounds that commonly accumulated in cotton. The relationship between cyanidin-3-glucoside and yield was positively correlated in both cultivars under water stress ($P<0.23$ and $P<0.14$, respectively). Correlation analysis amongst morphophysiological traits revealed various relationships (Table 4). LA together with SLW is one of the main morphophysiological parameters that controls water loss (Xu and Zhou, 2008). LA is negatively correlated with SLW under full irrigated condition ($P<0.05$) and there was no correlation under deficit irrigated condition in 'Ishonch' (Table 4). However, these traits in 'Tashkent-6' were strong negatively correlated under both conditions ($P<0.01$). A negative relationship was observed between LA and water content in both genotypes under full and deficit irrigated conditions ($P<0.01$ – 0.05). However, LA weakly and negatively correlated with EWL in 'Ishonch' under both conditions ($P<0.08$). Apparently, this correlation in 'Tashkent-6' was positive under deficit irrigation (Table 4). This indicates that unchanged LA 'Tashkent-6' that assists in leaf water loss. Transpiration rate was strongly correlated with EWL in both cultivars under full irrigation ($P<0.01$). However, it was negative in 'Ishonch' and positive in 'Tashkent-6' under deficit irrigated

condition ($P < 0.01$ and $P < 0.05$, respectively; Table 4). In 'Ishonch', the correlation between RWC and EWL was high positive under full irrigation, and moderate and positive under deficit ($P < 0.01$) irrigation. Apparently, these traits in 'Tashkent-6' was moderate and positive under full condition and negative under deficit irrigated condition ($P < 0.01$). Correlation analyses revealed that yield was correlated with LA, SLW, DLW, RWC, CC, and EWL but not differed in coefficients in 'Ishonch' under both irrigated conditions. However, transpiration intensity was positively correlated under deficit irrigated condition. Apparently, 'Tashkent-6' resulted in different responses in relationships between yield and physiological traits for full and deficit irrigated conditions. From this paragraph, we infer that 'Ishonch' compared to 'Tashkent-6' is less sensitive to water deficiency.

Table 3 Correlation between yield and physiologic/metabolic attributes of two cotton cultivars under full and deficit irrigated conditions

Yield or metabolite traits	Ishonch		Tashkent-6	
	Full	Deficit	Full	Deficit
Proline	0.122	0.380	0.092	-0.098
Putrescine	-0.457	-0.108	-0.843*	-0.550
Galactinol	-0.494	0.756*	0.641*	0.049
Inositol	0.478	0.140	0.424	-0.571
Tyrosine	-0.611	0.078	-0.126	0.557
Benzoic acid	-0.041	0.095	0.932*	0.898*
Cyanidin	0.336	0.570	-0.116	0.468
Glucosinolate	-0.856	0.031	-0.704*	0.578
Transpiration	-0.915*	-0.421	-0.724*	-1.000*
Leaf area	0.106	0.518	-0.789*	-0.976*

Note: Each genotype was analyzed as a data point ($n=10$). * indicates significant correlation at $P < 0.05$ level.

Table 4 Relationships among morphophysiological traits in 'Ishonch' (lower diagonal) and 'Tashkent-6' (upper diagonal) under full and irrigated conditions

	Y	LA	SLW	DLW	RWC	EWL	TR	CC
Yield (Y)		0.70*	-0.99*	0.07	-0.73*	-0.97*	-0.60*	0.86*
		0.99*	-0.78*	0.95*	-0.98*	0.56	0.37	0.86*
Leaf area (LA)	0.99 ^a		-0.81*	0.76*	-1.00*	-0.50	0.15	0.97*
	0.99 ^b		-0.86*	0.90*	-1.00*	0.67	0.50	0.78*
Specific leaf weight (SLW)	-0.62*	-0.72*		-0.23	0.80*	0.91*	0.46	-0.94*
	-0.57	-0.44		-0.56	0.90*	-0.95*	-0.87*	-0.36
Dry leaf weight (DLW)	0.85*	0.77*	-0.11		-0.70*	0.19	0.76*	0.56
	0.64*	0.74*	0.27		-0.90*	0.29	0.08	0.97*
Relative water content (RWC)	-0.81*	-0.73*	0.04	-1.00		0.54	-0.10	-0.98*
	-1.00*	-0.98*	0.61	-0.60		-0.72*	-0.55	-0.74*
Excised-leaf water loss (EWL)	-0.45	-0.33	-0.42	-0.86*	0.90*		0.78*	-0.71*
	-0.55	-0.42	1.00*	0.29	0.60*		0.98*	0.06
Transpiration rate (TR)	-0.61	-0.50	-0.24	-0.94*	1.00	0.98*		-0.11
	0.67*	0.56	-0.99*	-0.15	-0.70*	-0.99*		-0.15
Chlorophyll content (CC)	-0.27	-0.40	0.92*	0.28	-0.30	-0.73*	-0.60	
	-0.79*	-0.87*	-0.05	-0.97*	0.80*	-0.07	-0.08	

Note: ^a indicates the full irrigated condition; ^b indicates the deficit irrigated condition; * indicates significance at $P < 0.05$ level.

4 Discussion

Drought, or water stress, is considered as a limiting factor in agricultural productivity (Boyer, 1982). The generation of drought-tolerant crop plants is a challenge for plant breeders due to the lack of region-specific drought-related indices. Several studies have shown that drought stress significantly influences morphology (Pettigrew, 2004; Jaleel et al., 2009). However, morphological changes could vary due to different levels of water supply (Basal et al., 2009). In this study, the usual watering scheme was modified as described above (see material and methods). Change the scheme of traditional irrigation protocol alters crop productivity. However, assigning drought indices is important in plant breeding during water deficiency.

Plant height could serve as an index for drought tolerance with respect to plant morphology, but not explicitly for plant breeding. Several studies have proven that water stress highly influences plant stems (Pace et al., 1999; Pettigrew, 2004). Recently, McGarry et al. (2016) showed that dynamic changes in Single Flower Truss (SFT) and Self-Pruning protein levels guide meristems between monopodial and sympodial branching programs in upland cotton (*G. hirsutum*). Further expressions of the genes were up-regulated in sympodial and monopodial stems rather than in leaves. Functional analyses of these genes show that they regulated indeterminate growth of sympodial and monopodial branches. In all likelihood, drought could alter the gene expression of these proteins that results in the change of plant stalk (Fig. 2). Moreover, Pettigrew (2004) reported that branching and stem development typically attenuated in drought stress result in reduction of bolls. Most of them are retained at the first fruiting position.

Plant yield is dramatically affected by limited water supplies due to reduction boll number. Grimes et al. (1969) demonstrated a strong positive relationship between yield and boll number that is consistent with current results. However, water stress changed correlation between these traits that could be considered as an important index in order to evaluate drought tolerance. Additionally, boll mass, the numbers of seed and lint traits have also proven to influence plant yield (Basal et al., 2009). Onder et al. (2009) reported that drought affects seed mass but not seed number which is consistent with our results. Evidently, drought stress reduces boll number due to the production of fewer flowers (Grimes, 1969; Gerik et al., 1996). However, 'Ishonch' demonstrated non-significant decreases of bolls trait which suggests that flower development was not affected by water stress compared to 'Tashkent-6'.

Many studies have reported that water deficiency can dramatically affect cotton yield during boll development (Plaut et al., 1992; Radin et al., 1992; Trolinder et al., 1993), which is considered as the most water-deficit-sensitive period for cotton. However, there is still debate over the definition of the most sensitive period for the vegetative growth of cotton. Limited water supply during pre- or post-flowering stage demonstrated the influence formation of a number of bolls which reflects on yield. Our modified watering scheme was designed to one-time irrigation during pre-flowering period that showed a significant reduction in common economic traits for 'Tashkent-6' compared to 'Ishonch'. The result from this study determined that flowering period was sensitive to drought. Also, fiber production, which is based on the number of ovules contained per boll and flowering stage, was a critical period for yield determination. Studies have shown that pollen development and pollen tube growth are sensitive to abiotic stresses due to the environment (Burke, 2002; Snider et al., 2011). Consequently, affected flower development, during water deficit stress, influences the boll development. Results are consistent with respect to the work from McMichael et al. (1973), who demonstrated that young bolls abscise if water stress occurs during fourteen days after anthesis. All of these morphological alterations could be caused by the changes in water balance of plants.

The impact of deficit irrigation was determined for a number of interrelated physiological parameters which include cellular water content, stomatal conductance, leaf weight, transpiration intensity, and photosynthesis (Meyer et al., 2014). High RWC in leaf tissue has been reported as a physiologic selection criterion in breeding for drought tolerance (Tahara et al., 1990). However, EWL can also be considered as the selection criterion for the characterization of plants for drought tolerance. EWL is genetically regulated which can also be applicable in breeding. The

level of EWL in 'Ishonch' demonstrated less water loss compared to 'Tashkent-6'. Dhanda and Sethi (1998) demonstrated that EWL is genetically inherited in winter bred wheat. Similarly, hybridization analysis of cotton varieties with 'Ishonch' and their offspring demonstrated less water loss and indicated genetic inheritance of this trait in second generations. Additionally, regulation of leaf area during water stress also plays an important role in water loss.

Regulation of leaf area controls transpiration intensity (Xu and Zhou, 2008). Alves and Setter (2004) reported that leaf expansion under drought stress is decreased due to the reduction of transpiration rate. Decreased leaf area in 'Ishonch' might tend to close stomata, or reduce them, in order to avoid water loss. Moreover, Pettigrew (2004) reported the reduced leaf area during water deficits, but also noted an increase in specific leaf weight (SLW). Specific leaf weight (SLW), or leaf thickness, is the integral structure of the leaf which is also known to have a correlation with the photosynthetic rate. Evidently, 'Ishonch' increased leaf thickness; however it also reduced leaf area when compared to 'Tashkent-6'. Higher leaf thickness and reduced leaf area in 'Ishonch' could prevent water loss during drought stress periods which, therefore, exhibits drought tolerance. Furthermore, 'Ishonch' could induce stomata closure during water stress. Patil et al. (2011) concluded that higher SLW might have enhanced the photosynthetic rate, thus resulting in better growth.

It is understood that plants change their metabolome during abiotic stresses (Obata and Fernie, 2012; Witt et al., 2012; Meyer et al., 2014), which suggests that these changes could be used to characterize plants for stress tolerance (Duan et al., 2012; Saxena and Cramer, 2013). Drought tolerant plants could also reorganize its metabolome profiles during water deficiency by producing or increasing the number of secondary metabolites. Metabolites, such as proline, galactinol, benzoic acid, inositol, tyrosine, cyaniding, and glucosinolates (Fig. 5) have shown to be significantly altered in plants during drought stress period (Taji et al., 2002; Nishizawa et al., 2008; Duan et al., 2012; Obata et al., 2015). Obata et al. (2015) showed that candidate metabolite markers significantly correlated with yield and field trials in maize during drought stress. Genetically, 'Ishonch' was originated from a hybrid between line L-27 (*G. hirsutum* and *G. barbadense*) and 'Tashkent-6' where L-27 manifest drought tolerance (Axmedjanov et al., 2016). However, 'Tashkent-6' was originated from *G. hirsutum* ssp. *mexicanum* and C-4227 (*G. hirsutum*) with subsequent backcrossing with C-4227 (Mirakhmedov, 1974). Analysis of different *G. hirsutum* and *G. barbadense* accessions for drought tolerance revealed that *G. barbadense* had a greater potential for volatility and acclimatization to unusual conditions, capable of better resisting the adverse effects of salt (Tiwari et al., 2013) and drought (Mammadova et al., 2015). This could be one of the reasons why 'Ishonch' had less water loss. Correlation between proline and yield showed positive relationship under water stress conditions with respect to drought tolerant 'Ishonch'. Early work with cotton demonstrated that proline amounts highly accumulated during drought stress (McMichael and Elmore, 1977). Proline plays an important role as a regulatory mechanism of water loss by reducing cell water potential (De Fátima Fumis and Pedras, 2002). Leaf water potential was reduced under water stress conditions. However, the level of free proline depends on the genetic background of the plant. Guimarães et al. (2008) demonstrated that the amount of free proline was dependent on sugarcane genotypes. Moreover, increased level of galactinol strongly correlates to yield under stress condition. In addition, galactinol could have a novel function in protecting plant cells from oxidative damage caused by stress (Nishizawa et al., 2008). Over-expression of gene encoding galactinol synthase in *Arabidopsis* resulted in the accumulation of galactinol that subsequently enhanced tolerance to drought (Taji et al., 2002). These findings might validate that 'Ishonch' is genetically drought tolerant which is and able to re-program its primary metabolism to secondary metabolism.

Interestingly, the benzoic acid level had a strong positive correlation with yield in 'Tashkent-6' at both watering schemes. On the contrary, no correlation observed in 'Ishonch', suggesting that this phenomenon is genotype specific and hence, has no relation to watering conditions. The benzoic acid level could, however, promote an increased sensitivity to oxidative stress which is promoted by water deficit. It was shown that salicylic acid (SA) synthesized from phenylalanine via benzoic acid which is significantly associated with high levels of H₂O₂ in *A. thaliana*, which

resulted in a significant oxidative damage while the SA-deficient transgenic line showed enhanced tolerance to salt and osmotic stress in the absence of SA accumulation (Borsani et al., 2001; Mohamed-Shater et al., 2015). Moreover, the inhibition of benzoic acid can control the endogenous response to salt stress and prevent SA accumulation in rice under oxidative stress (Sawada et al., 2006). Conversely, the benzoic acid directly associated with plant yield. The application of benzoic acid showed a significantly positive effect on fruit yield of different crops (Benavides-Mendoza et al., 2012; Abouzienna et al., 2016). Our results showed that 'Tashkent-6' significantly outperformed 'Ishonch' by yield components (number of bolls, boll mass, lint weight, seeds per boll, seed weight, lint index, and cotton yield) under full irrigation scheme. This might be attributed to genotype-specific regulation of high benzoic acid level in 'Tashkent-6'.

Under deficit irrigation scheme, including strong water limited stress conditions, it is clearly seen that metabolite profiles in 'Ishonch' demonstrated significant separation from the primary metabolic state compared to 'Tashkent-6'. Results were consistent with earlier work by the study group. This study dissected experimented metabolome profiles in different conditions of water supply (1-2-1, 1-1-0, 1-0-0, and 0-0-0) (Bozorov et al., 2016).

Common economic, morpo-physiologic, and metabolic traits responded differently in the selection of two cotton cultivars under deficit stress conditions compared to full irrigation. Consequently, those traits correlate each other differently as well. Correlation analyses between yield and economic traits, physiologic and also with metabolic parameters, demonstrated that 'Ishonch' is more drought tolerant than 'Tashkent-6'. Yield is a vital index in cotton breeding which must be either positively or negatively correlated to other physiologic, metabolic, and morphologic traits that define right assessment of lines in cotton improvement. Our results revealed that in 'Ishonch', the correlation between yield and morphologic, metabolic, physiologic traits were not highly differed but 'Tashkent-6' shows varied correlation coefficients under both conditions. Uniformity, correlation coefficients amongst traits could be considered as the stress tolerant proxy, which are important indices in plant breeding.

5 Conclusions

In this work, we studied morphologic, physiologic, and metabolic responses to water deficiency. Current findings demonstrated that decreasing leaf area and increasing leaf thickness prevent water loss which depends on genotype. The chlorophyll content tends to increase slightly when water stress applied in 'Ishonch'. Specific leaf weight and transpiration rate were significantly changed during the water stress in cotton genotypes. Correlation between yield and most of physiologic traits was uniform in 'Ishonch' compared to 'Tashkent-6'. Yield component, and number of bolls which highly depend on flower abscission was not significantly changed in 'Ishonch'. Hence, in conclusion, the flowering stage is sensitive to drought stress which reduces the rate of flower abscission. The theory is promising to consider flowering time, physiologic, and metabolic indices in the characterization plant for drought tolerance. Mass spectrometry based fingerprinting is reliable for rapid screening cotton genotypes that can be served as a selection index for drought tolerance. Moreover, 'Ishonch' can be used as a donor for drought tolerance while 'Tashkent-6' as a donor for high productivity in cotton breeding programs.

Acknowledgments

This work is supported by Committee of Science and Technology of Uzbekistan (F5-T025), CAS PIFI fellowships (2017PB0051, 2017VBA0017) and the High Technology Research and Development Program of Xinjiang Uygur Autonomous Region (201411104). We would like to show our gratitude to the employees of Zangi-Ata Experimental Field Station for growing and maintaining cotton plants and Dr. Andrew J WOOD for language editing.

References

AbdelGadir A H, Dougherty M, Fulton J P, et al. 2012. Effect of different deficit-irrigation capabilities on cotton yield in the

- tennessee valley. Irrigation & Drainage Systems Engineering, 1(1): 102, doi: 10.4172/2168-9768.1000102.
- Abouziena H, Amin A A, Abd El-Kader A A, et al. 2016. Effects of benzoic acid and thiourea on growth and productivity of wheat (*Triticum aestivum* L.) Plants. Ponte Academic Journal, 72(4): 132–149, doi: 10.21506/j.ponte.2016.4.26.
- Agrawala S, Barlow M, Cullen H, et al. 2001. The drought and humanitarian crisis in central and southwest asia: a climate perspective. IRI Special Report 01-11. Palisades: International Research Institute for Climate Prediction.
- Alves A C A, Setter T L. 2004. Response of cassava leaf area expansion to water deficit: cell proliferation, cell expansion and delayed development. Annals of Botany, 94(4): 605–613.
- Amid B T, Mirhosseini H, Poorazarang H, et al. 2013. Implications of partial conjugation of whey protein isolate to durian seed gum through maillard reactions: foaming properties, water holding capacity and interfacial activity. Molecules, 18(12): 15110–15125.
- Baboev S K, Buranov A K, Bozorov T A, et al. 2017. Biological and agronomical assessment of wheat landraces cultivated in mountain areas of Uzbekistan. Sel'skokhozyaistvennaya Biologiya, 52(3): 553–560, doi: 10.15389/agrobiologiya.2017.3.553eng.
- Basal H, Dagdelen N, Unay A, et al. 2009. Effects of deficit drip irrigation ratios on cotton (*Gossypium hirsutum* L.) yield and fibre quality. Journal of Agronomy and Crop Science, 195(1): 19–29.
- Benavides-Mendoza A, Burgos-Limón D, Ramírez H, et al. 2012. Benzoic acid effect in the growth and yield of tomato in calcareous soil. In: Proceedings of the 28th International Horticultural Congress on Science and Horticulture for People (IHC2010): International Symposium on Environmental, Edaphic, and Genetic Factors Affecting Plants, Seeds and Turfgrass. Lisboa, Portugal: ISHS, 938: 251–256.
- Bohner H J, Nelson D E, Jensen R G. 1995. Adaptations to environmental stresses. The Plant Cell, 7(7): 1099–1111.
- Borsani O, Valpuesta V, Botella M A. 2001. Evidence for a role of salicylic acid in the oxidative damage generated by NaCl and osmotic stress in Arabidopsis seedlings. Plant Physiology, 126(3): 1024–1030.
- Boyer J S. 1982. Plant productivity and environment. Science, 218(4571): 443–448.
- Bozorov T A, Usmanov R M, Nabiev S, et al. 2016. Metabolome profiling during water deficiency in medium-fiber cotton varieties of *Gossypium hirsutum* L. species. Problems of Modern Science and Education, 33(75): 10–12.
- Bray E A. 1997. Plant responses to water deficit. Trends in Plant Science, 2(2): 48–54.
- Burke J J. 2002. Moisture sensitivity of cotton pollen: an emasculation tool for hybrid production. Agronomy Journal, 94(4): 883–888.
- Chen Y, Liu Z H, Feng L, et al. 2013. Genome-wide functional analysis of cotton (*Gossypium hirsutum*) in response to drought. PLoS ONE, 8(11): e80879.
- Dai A G. 2011. Drought under global warming: a review. WIREs Climate Change, 2(1): 45–65.
- De Fátima Fumis T, Pedras J F. 2002. Proline, diamine and polyamines accumulation in wheat cultivars submitted to water deficits. Pesquisa Agropecuária Brasileira, 37(4): 449–453.
- Dhanda S S, Sethi G S. 1998. Inheritance of excised-leaf water loss and relative water content in bread wheat (*Triticum aestivum*). Euphytica, 104(1): 39–47.
- Duan L X, Chen T L, Li M, et al. 2012. Use of the metabolomics approach to characterize Chinese medicinal material Huangqi. Molecular Plant, 5(2): 376–386.
- Garnier E, Shipley B, Roumet C, et al. 2011. A Standardized protocol for the determination of specific leaf area and leaf dry matter content. Functional Ecology, 15(5): 688–695.
- Gerik T J, Faver K L, Thaxton P M, et al. 1996. Late season water stress in cotton: I. plant growth, water use, and yield. Crop Science, 36(4): 914–921.
- Grimes D W, Dickens W L, Anderson W D. 1969. Functions for cotton (*Gossypium hirsutum* L.) production from irrigation and nitrogen fertilization variables: II. yield components and quality characteristics. Agronomy Journal, 61(5): 773–776.
- Guimarães E R, Mutton M A, Mutton M J R, et al. 2008. Free proline accumulation in sugarcane under water restriction and spittlebug infestation. Scientia Agricola, 65(6): 628–633.
- Jaleel C A, Manivannan P, Wahid A, et al. 2009. Drought stress in plants: a review on morphological characteristics and pigments composition. International Journal of Agriculture & Biology, 11(1): 100–105.
- Keinänen M, Oldham N J, Baldwin I T. 2001. Rapid HPLC screening of jasmonate-induced increases in tobacco alkaloids, phenolics, and diterpene glycosides in *Nicotiana attenuata*. Journal of Agricultural and Food Chemistry, 49(8): 3553–3558.
- Kirda C. 2002. Deficit irrigation scheduling based on plant growth stages showing water stress tolerance. In: Deficit Irrigation Practices. Rome: FAO, 22: 1–3.
- Kulmatov R. 2014. Problems of sustainable use and management of water and land resources in Uzbekistan. Journal of Water Resource and Protection, 6(1): 35–42.

- Laffray D, Louguet P. 1990. Stomatal responses and drought resistance. *Bulletin de la Société Botanique de France. Actualités Botaniques*, 137(1): 47–60.
- Leidi E O, López J M, López M, et al. 1993. Searching for tolerance to water stress in cotton genotypes: photosynthesis, stomatal conductance and transpiration. *Photosynthetica*, 28(3): 383–390.
- Levi A, Paterson A H, Cakmak I, et al. 2011. Metabolite and mineral analyses of cotton near-isogenic lines introgressed with QTLs for productivity and drought-related traits. *Physiologia Plantarum*, 141(3): 265–275.
- Loka D A, Oosterhuis D M, Pilon C. 2015. Endogenous levels of polyamines under water-deficit stress during cotton's reproductive development. *American Journal of Plant Sciences*, 6(2): 344–354.
- Lu X K, Wang X G, Chen X G, et al. 2017. Single-base resolution methylomes of upland cotton (*Gossypium hirsutum* L.) reveal epigenome modifications in response to drought stress. *BMC Genomics*, 18: 297.
- Mammadova A, Aliyev R, Babayeva S, et al. 2015. Adaptive reaction of cotton accessions of *G. hirsutum* L. and *G. barbadense* L. species to drought stress. *Genetika*, 47(2): 617–626.
- Manioui F, Chorianopoulou S N, Bouranis D L. 2014. New insights into trophic aerenchyma formation strategy in maize (*Zea mays* L.) organs during sulfate deprivation. *Frontiers in Plant Science*, 5: 581.
- McGarry R C, Prewitt S F, Culpepper S, et al. 2016. Monopodial and sympodial branching architecture in cotton is differentially regulated by the *Gossypium hirsutum* single flower truss and self-pruning orthologs. *The New Phytologist*, 212(1): 244–258.
- McMichael B L, Jordan W R, Powell R D. 1973. Abscission processes in cotton: induction by plant water deficit. *Agronomy Journal*, 65(2): 202–204.
- McMichael B L, Elmore C D. 1977. Proline accumulation in water stressed cotton leaves. *Crop Science*, 17(6): 905–908.
- McMichael B L, Hesketh J D. 1982. Field investigations of the response of cotton to water deficits. *Field Crops Research*, 5: 319–333.
- Meyer E, Aspinwall M J, Lowry D B, et al. 2014. Integrating transcriptional, metabolomic, and physiological responses to drought stress and recovery in switchgrass (*Panicum virgatum* L.). *BMC Genomics*, 15: 527.
- Nepomuceno A L, Oosterhuis D M, Stewart J M. 1998. Physiological responses of cotton leaves and roots to water deficit induced by polyethylene glycol. *Environmental and Experimental Botany*, 40(1): 29–41.
- Nishizawa A, Yabuta Y, Shigeoka S. 2008. Galactinol and raffinose constitute a novel function to protect plants from oxidative damage. *Plant Physiology*, 147(3): 1251–1263.
- Obata T, Fernie A R. 2012. The use of metabolomics to dissect plant responses to abiotic stresses. *Cellular and Molecular Life Sciences*, 69(19): 3225–3243.
- Obata T, Witt S, Lisek J, et al. 2015. Metabolite profiles of maize leaves in drought, heat, and combined stress field trials reveal the relationship between metabolism and grain yield. *Plant Physiology*, 169(4): 2665–2683.
- Onder D, Akiscan Y, Onder S, et al. 2009. Effect of different irrigation water level on cotton yield and yield components. *African Journal of Biotechnology*, 8(8): 1536–1544.
- Orgaz F, Mateos L, Fereres E. 1992. Season length and cultivar determine the optimum evapotranspiration deficit in cotton. *Agronomy Journal*, 84(4): 700–706.
- Pace P F, Cralle H T, El-Halawany S H M, et al. 1999. Drought-induced changes in shoot and root growth of young cotton plants. *Journal of Cotton Science*, 3(4): 183–187.
- Patil M D, Biradar D P, Patil V C, et al. 2011. Response of cotton genotypes to drought mitigation practices. *American-Eurasian Journal of Agricultural & Environmental*, 11(3): 360–364.
- Peel M F, Finlayson B L, McMahon B T. 2007. Updated world map of the Köppen–Geiger climate classification. *Hydrology and Earth System Sciences Discussions*, 4: 439–473.
- Pettigrew W T. 2004. Moisture deficit effects on cotton lint yield, yield components, and boll distribution. *Agronomy Journal*, 96(2): 377–383.
- Plaut Z, Ben-Hur M, Meiri A. 1992. Yield and vegetative growth as related to plant water potential of cotton irrigated with a moving sprinkler system at different frequencies and wetting depths. *Irrigation Science*, 13(1): 39–44.
- Pucholt P, Sjödin P, Weih M, et al. 2015. Genome-wide transcriptional and physiological responses to drought stress in leaves and roots of two willow genotypes. *BMC Plant Biology*, 15: 244.
- Radin J W, Reaves L L, Mauney J R, et al. 1992. Yield enhancement in cotton by frequent irrigations during fruiting. *Agronomy Journal*, 84(4): 551–557.
- Saini H S, Lalonde S. 1997. Injuries to reproductive development under water stress, and their consequences for crop productivity. *Journal of Crop Production*, 1(1): 223–248.
- Sampathkumar T, Pandian B J, Rangaswamy M V, et al. 2013. Influence of deficit irrigation on growth, yield and yield

- parameters of cotton–maize cropping sequence. *Agricultural Water Management*, 130: 90–102.
- Sawada H, Shim I S, Usui K. 2006. Induction of benzoic acid 2-hydroxylase and salicylic acid biosynthesis—Modulation by salt stress in rice seedlings. *Plant Science*, 171(2): 263–270.
- Saxena A, Cramer C S. 2013. Metabolomics: a potential tool for breeding nutraceutical vegetables. *Advances in Crop Science and Technology*, 1: 106.
- Smart R E, Bingham G E. 1974. Rapid estimates of relative water content. *Plant Physiology*, 53(2): 258–260.
- Snider J L, Oosterhuis D M, Loka D A, et al. 2011. High temperature limits *in vivo* pollen tube growth rates by altering diurnal carbohydrate balance in field-grown *Gossypium hirsutum* pistils. *Journal of Plant Physiology*, 168(11): 1168–1175.
- Snowden C, Ritchie G, Thompson T. 2013. Water use efficiency and irrigation response of cotton cultivars on subsurface drip in west texas. *The Journal of Cotton Science*, 17(1): 1–9.
- Soomro M H, Markhand G S, Soomro B A. 2011. Screening pakistani cotton for drought tolerance. *Pakistan Journal of Botany*, 44(1): 383–388.
- Tahara M, Carver B F, Johnson R C, et al. 1990. Relationship between relative water content during reproductive development and winter wheat grain yield. *Euphytica*, 49(3): 255–262.
- Taji T, Ohsumi C, Iuchi S, et al. 2002. Important roles of drought- and cold-inducible genes for galactinol synthase in stress tolerance in *Arabidopsis thaliana*. *The Plant Journal*, 29(4): 417–426.
- Tiwari R S, Picchioni G A, Steiner R L, et al. 2013. Genetic variation in salt tolerance during seed germination in a backcross inbred line population and advanced breeding lines derived from Upland cotton×Pima cotton. *Crop Science*, 53(5): 1974–1982.
- Trolinder N L, McMichael B L, Upchurch D R. 1993. Water relations of cotton flower petals and fruit. *Plant, Cell & Environment*, 16(6): 755–760.
- Ullah A, Sun H, Yang X Y, et al. 2017. Drought coping strategies in cotton: increased crop per drop. *Plant Biotechnology Journal*, 15(3): 271–284.
- Ullah I, Mehboob-ur-Rahman, Ashraf M, et al. 2008. Genotypic variation for drought tolerance in cotton (*Gossypium hirsutum* L.): leaf gas exchange and productivity. *Flora–Morphology, Distribution, Functional Ecology of Plants*, 203(2): 105–115.
- Witt S, Galicia L, Lisec J, et al. 2012. Metabolic and phenotypic responses of greenhouse-grown maize hybrids to experimentally controlled drought stress. *Molecular Plant*, 5(2): 401–417.
- Xu Z Z, Zhou G S. 2008. Responses of leaf stomatal density to water status and its relationship with photosynthesis in a grass. *Journal of Experimental Botany*, 59(12): 3317–3325.
- Zhang H Y, Ni Z Y, Chen Q J, et al. 2016. Proteomic responses of drought-tolerant and drought-sensitive cotton varieties to drought stress. *Molecular Genetics and Genomics*, 291(3): 1293–1303.